

SS22 - S210

Features

- · Glass passivated junctions.
- High current capability, low V_F.
- For use in low voltage, high frequency inverters free wheeling, and polarity protection applications.



2.0 Ampere Schottky Barrier Rectifiers

Absolute Maximum Ratings* T_A = 25°C unless otherwise noted

Symbol	Parameter	Value	Units
I _{F(AV)}	Average Rectified Current .375 " lead length @ T _A = 75°C	2.0	Α
I _{FSM}	Non-repetitive Peak Forward Surge Current 8.3 ms single half-sine-wave Superimposed on rated load (JEDEC method)	50	Α
P_D	Total Device Dissipation Derate above 25°C	1.3 13	W mW/°C
$R_{\theta JA}$	Thermal Resistance, Junction to Ambient **	75	°C/W
T _{stg}	Storage Temperature Range	-65 to +150	°C
TJ	Operating Junction Temperature	-65 to +125	°C

^{*}These ratings are limiting values above which the serviceability of any semiconductor device may be impaired.

Electrical Characteristics T_A = 25°C unless otherwise noted

Symbol	Parameter	Device						Units		
		22	23	24	25	26	28	29	210	
V_{RRM}	Peak Repetitive Reverse Voltage	20	30	40	50	60	80	90	100	V
V _{RMS}	Maximum RMS Voltage	14	21	28	35	42	56	64	80	V
V _R	DC Reverse Voltage (Rated V _R)	20	30	40	50	60	80	90	100	V
I _{RM}	Maximum Instantaneous Reverse Current $T_A = 25^{\circ}C$ (Note 1) @ rated V_R $T_A = 100^{\circ}C$	0.4 10							mA mA	
V _{FM}	Maximum Instantaneous Forward Voltage @ 2.0 A		500		70	00		850		mV

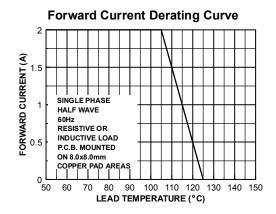
Note: Pulse Test: Pulse Width $\leq\!300~\mu\text{s},$ Duty Cycle $\leq\!2.0\%$

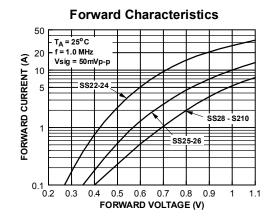
^{**}Device mounted on FR-4 PCB 0.013 mm.

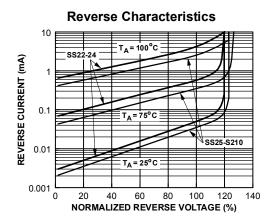
Schottky Barrier Rectifiers

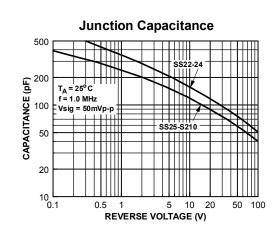
(continued)

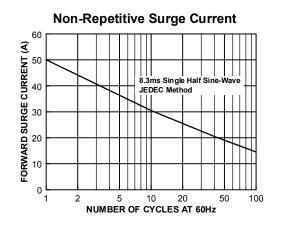
Typical Characteristics









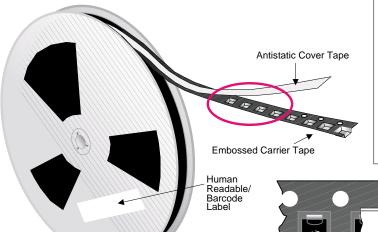


DO-214AA(SMB) Tape and Reel Data



Cathode

DO-214AA(SMB) Packaging Configuration: Figure 1.0



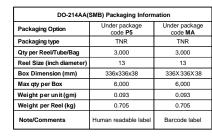
Packaging Description:

DO-214AA(SMB) parts are shipped in tape. The carrier tape is made from a dissipative (carbon filled) polycarbonate resin. Alternate carrier tape is made of antistatic plastic. The cover tape is a multilayer film (Heat Activated Adhesive in nature) primarily composed of polyester film, adhesive layer, sealant, and anti-static sprayed agent. These reeled parts in standard option are shipped with 7,500 units per 13" or 330cm diameter reel. The reel comes in plastic or carton which is made of polystyrene plastic (anti-static coated) and thick white paper respectively. Further information is described in the Packaging Information table.

These full reels are individually labeled and placed inside a bleach box (illustrated in figure 1.0) made of recyclable carton paper with a Fairchild logo printing. One box contains two reels maximum. Certain number of these boxes are placed inside shipping box which comes in different sizes depending on the number of parts shipped.



DO-214AA(SMB) unit orientation





Human Readable Label sample

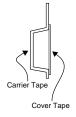


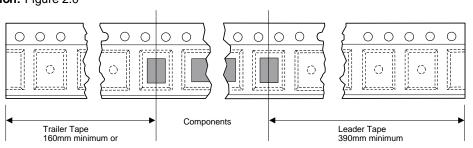
F63TNR Label sample

Human readable/barcode Label



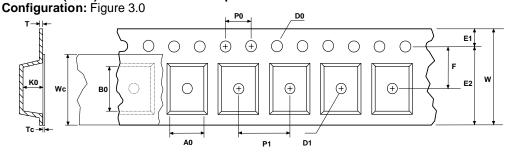
DO-214AA(SMB) Tape Leader and Trailer Configuration: Figure 2.0







DO-214AA(SMB) Embossed Carrier Tape



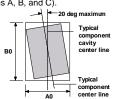
User Direction of Feed	

	Dimensions are in millimeter													
Pkg type	Α0	В0	v	D0	D1	E1	E2	F	P1	P0	КО	T	Wc	Тс
DO-214AA(SMB) (12mm)	3.79 +/-0.15	5.72 +/-0.15	12.0 +/-0.3	1.55 +/-0.05	1.125 +/-0.125	1.75 +/-0.10	10.25 min	5.5 +/-0.05	8.0 +/-0.1	4.0 +/-0.1	2.46 +/-0.30	0.25 +/-0.10	9.3 +/-0.025	0.06 +/-0.02

Notes: A0, B0, and K0 dimensions are determined with respect to the EIA/Jedec RS-481 rotational and lateral movement requirements (see sketches A, B, and C).



Sketch A (Side or Front Sectional View)
Component Rotation



Sketch B (Top View)
Component Rotation



Sketch C (Top View)

Component lateral movement

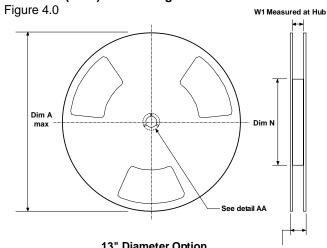
DO-214AA(SMB) Reel Configuration:

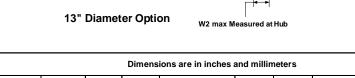
Tape Size

12mm

Option

13" Dia





	→ H B Min
Dim D min	Dim C
	DETAIL AA

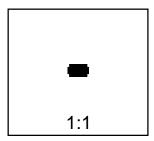
Dimensions are in inches and millimeters							
Dim A	Dim B	Dim C	Dim D	Dim N	Dim W1	Dim W2	
13.0 330	0.059 1.5	512 +0.020/-0.008 13 +0.5/-0.2	0.795 20.2	1.97 50 min	0.488 +0.078/-0.000 12.4 +2/-0	0.567 14.4	

DO-214AA(SMB) Package Dimensions



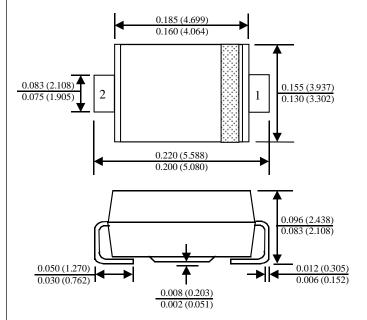
DO-214AA(SMB) (FS PKG Code P6)

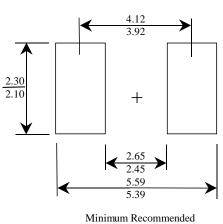




Scale 1:1 on letter size paper
Dimensions shown below are in:
inches [millimeters]

Part Weight per unit (gram): 0.093





Land Pattern

TRADEMARKS

The following are registered and unregistered trademarks Fairchild Semiconductor owns or is authorized to use and is not intended to be an exhaustive list of all such trademarks.

 $ACEx^{TM}$ FASTr™ PowerTrench® SyncFET™ Bottomless™ QFET™ TinyLogic™ GlobalOptoisolator™ QSTM UHC™ CoolFET™ GTO™ **VCX**TM $CROSSVOLT^{TM}$ QT Optoelectronics™ HiSeC™

DOME™ ISOPLANAR™ Quiet Series™

DISCLAIMER

FAIRCHILD SEMICONDUCTOR RESERVES THE RIGHT TO MAKE CHANGES WITHOUT FURTHER NOTICE TO ANY PRODUCTS HEREIN TO IMPROVE RELIABILITY, FUNCTION OR DESIGN. FAIRCHILD DOES NOT ASSUME ANY LIABILITY ARISING OUT OF THE APPLICATION OR USE OF ANY PRODUCT OR CIRCUIT DESCRIBED HEREIN; NEITHER DOES IT CONVEY ANY LICENSE UNDER ITS PATENT RIGHTS, NOR THE RIGHTS OF OTHERS.

LIFE SUPPORT POLICY

FAIRCHILD'S PRODUCTS ARE NOT AUTHORIZED FOR USE AS CRITICAL COMPONENTS IN LIFE SUPPORT DEVICES OR SYSTEMS WITHOUT THE EXPRESS WRITTEN APPROVAL OF FAIRCHILD SEMICONDUCTOR CORPORATION. As used herein:

- 1. Life support devices or systems are devices or systems which, (a) are intended for surgical implant into the body, or (b) support or sustain life, or (c) whose failure to perform when properly used in accordance with instructions for use provided in the labeling, can be reasonably expected to result in significant injury to the user.
- A critical component is any component of a life support device or system whose failure to perform can be reasonably expected to cause the failure of the life support device or system, or to affect its safety or effectiveness.

PRODUCT STATUS DEFINITIONS

Definition of Terms

Datasheet Identification	Product Status	Definition
Advance Information	Formative or In Design	This datasheet contains the design specifications for product development. Specifications may change in any manner without notice.
Preliminary	First Production	This datasheet contains preliminary data, and supplementary data will be published at a later date. Fairchild Semiconductor reserves the right to make changes at any time without notice in order to improve design.
No Identification Needed	Full Production	This datasheet contains final specifications. Fairchild Semiconductor reserves the right to make changes at any time without notice in order to improve design.
Obsolete	Not In Production	This datasheet contains specifications on a product that has been discontinued by Fairchild semiconductor. The datasheet is printed for reference information only.